UTC055

4th Gen MicroTCA Carrier Hub (MCH), 40GbE / PCIe Gen 3 / SRIO / CBS Single Module

Key Features

- Unified 1 GHz quad-core CPU for MCMC (MicroTCA Carrier Management Controller), Shelf Manager, Clocking, and Fabric management
- Automatic fail-over with redundant UTC055s
- 1GbE base switch with dual 100/1000/10G uplink
- Full Layer 2 or 3 managed Ethernet switches
- Non-blocking PCle Gen 3, SRIO Gen 2, 40GbE, or Crossbar Switch Fabric option to AMC fat pipes with options for up to 40GbE uplink
- Low-jitter M-LVDS clock distribution crossbar matrix
- PLL synthesizer for generating any clock frequency disciplined to GPS/SyncE/IEEE1588
- Single module, full size per AMC.0

Benefits

- FPGA fabric option supports arbitrary scatter/gather or shelf-level signal processing
- Front-panel fabric expansion uses standard industry cables with copper or fiber options
- Sophisticated clocking features enabling GPS/IEEE1588/SyncE/NTP Grand Master Clock
- Virtual JTAG capability for remote programming and debugging eases FPGA code development
- VadaTech's Scorpionware® Shelf Management Software included at no additional cost





UTC055

The VadaTech UTC055 is the most feature-rich MicroTCA Carrier Hub (MCH) on the market. Its management software is based on VadaTech's robust Carrier Manager and Shelf Manager which have been deployed for years with proven results.

The MCMC manages the Power Modules, Cooling Units, and up to 12 AMCs within the chassis. It also manages the optional PCIe Gen3, SRIO Gen2, 40GbE or Crossbar Fat Pipe switches as well as the standard GbE with 10GbE uplink Base Channel switch.

The ethernet switches are managed with an enterprise grade Layer 2 or 3 switching/routing stack and they support synchronous ethernet.

The unit runs Linux on its centralized quad-core CPU and is hot-swappable/fully redundant when used in conjunction with a second instance of the module. The firmware is HPM.2 compliant which allows for easy upgrades.

The UTC055 provides optional Master JTAG services to the AMCs via the JSM and has advanced clocking features including grand master clock and high-quality clock distribution/synthesis.

Block Diagram

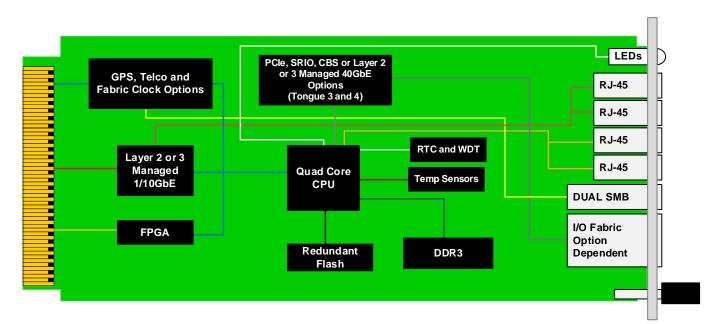


Figure 1: UTC055 Functional Block Diagram

Fabric Variations and General Connectivity

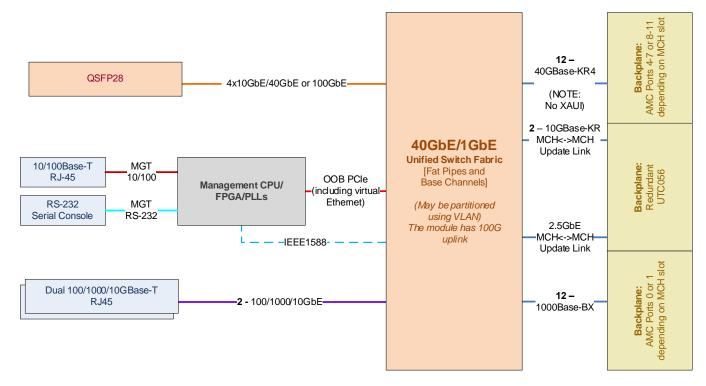


Figure 2: UTC055 Connectivity and Fabric Option 40GbE with QSFP28

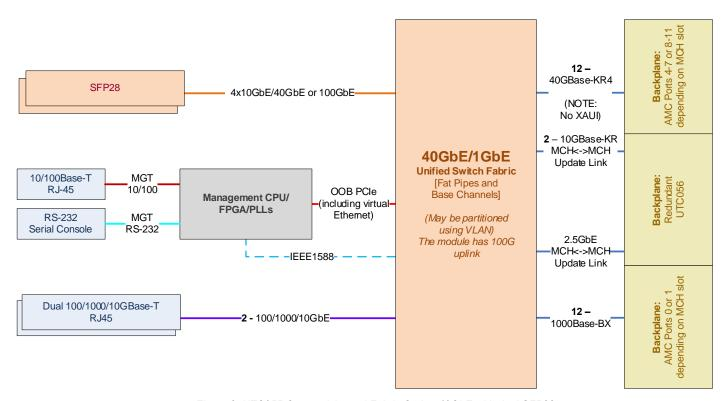


Figure 3: UTC055 Connectivity and Fabric Option 40GbE with dual SFP28

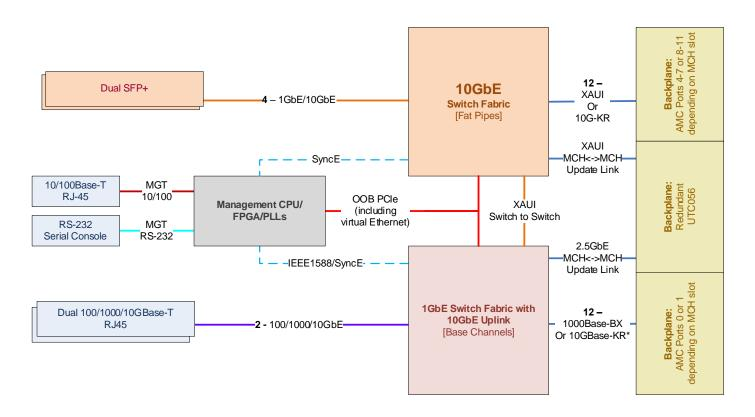


Figure 4: UTC055 Connectivity and Fabric Option 10GbE with Dual SFP+

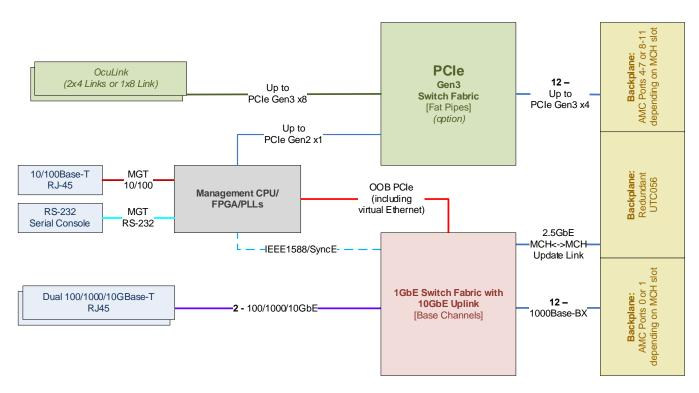


Figure 5: UTC055 Connectivity and Fabric option PCIe

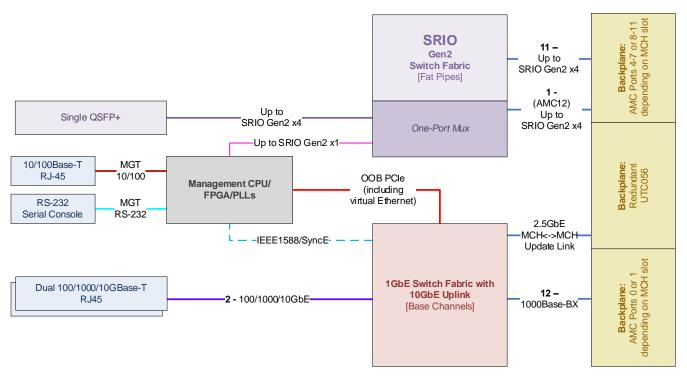


Figure 6: UTC055 Connectivity and Fabric option PCIe

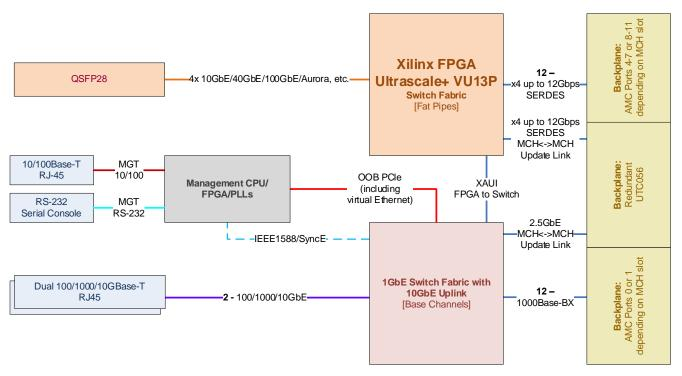


Figure 5: UTC055 Connectivity and Fabric option FPGA

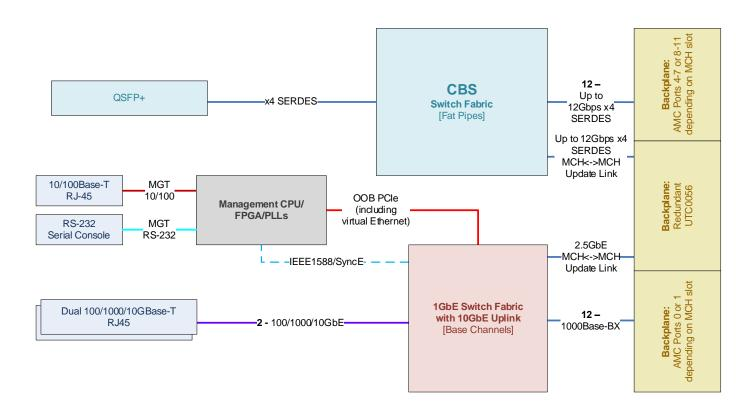


Figure 3: UTC055 Connectivity and Fabric Options Cross Bar Switch (CBS)

Architecture

IPMI Carrier Manager, Shelf Manager and Protocol Analyzer

The UTC055 utilizes the same proven standards-compliant IPMI management stack that has been utilized successfully in our previous generation MCH products. It supports carrier manager, shelf manager, and protocol analyzer operations to help facilitate a seamless chassis integration experience. The IPMI stack enables a rich feature set including:

- IPMI v2.0 with IPMI v1.5 compatibility
- SDR, FRU, and SEL storage interfaces (SEL stored in MRAM for high-speed/non-volatile/no-wear-out access)
- Intelligent temperature, voltage, and current sensing
- Shelf cooling policy
- · Shelf activation and power management/Automatic fail-over/redundancy management
- Alarm controls
- Event notification and flexible alerting policies
- Backplane E-Keying
- CLI, SNMP, RMCP+, HTTP, and HPI
- IPMB Protocol Analyzer GUI for use on PC
- ScorpionWare GUI system manager integration tool on PC available separately

Base Channel Ethernet Switch

The UTC055 provides includes as standard a GbE base channel switch which includes two 10GbE uplink 100/1000/10G RJ-45 Ports. This switch is fully Layer 2 or Layer 3 managed enabling a comprehensive enterprise-grade routing and switching feature set. It supports Synchronous Ethernet (SyncE) and IEEE1588.

Fat Pipe Fabrics

The UTC055 provides for PCIe fat pipes fabric options:

PCIe Gen3 Switch with front QSFP+ expansion/uplink ports

- Speed setting for 2.5/5/8 Gbps per lane
- Virtual Switch/Multiple domain / non-transparent port support to enable partitioning of the system with multiple root complexes
- Includes an extra internal port which enables the GPS precision time-stamping engine (accessible from an AMC root complex board)
- 1024 Gbps aggregate bandwidth/non-blocking/cut-through architecture

SRIO Gen2 x4 Switch with front QSFP+ expansion/uplink port

- Supports 1.25/2.5/3.125/5/6.25 Gbps per lane
- 240 Gbps aggregate bandwidth/non-blocking/cut-through architecture

Cross-Bar Switch with front QSFP+ expansion/uplink port

- Supports unicasting or multi-casting of any input SERDES lane to one or more output SERDES lane
- 771 Gbps aggregate bandwidth/asynchronous/non-blocking architecture passes through any data rate up to 10.709 Gbps
- SERDES protocol agnostic (no packet framing/handling within the switch, only the AMCs need to understand the protocol)

40GbE Switch with front MTP/MPO expansion/uplink ports

Full Layer 2 or 3 management enabling enterprise-grade switching and routing

- Supports Synchronous Ethernet (SyncE) and IEEE1588 to facilitate advanced system synchronization via Ethernet
- Unified switch Fat Pipe (40G) and Base Channels (1G) with QSFP28 for 100G uplink

Fabric Clock Option

The UTC055 has the capability to provide a 100 MHz HCSL PCIe Gen3 compliant fabric clock to each AMC. This option enables the recommended synchronous PCIe clocking approach within the chassis when used in combination with the PCIe fabric.

GPS and General Purpose Clocks

The MTCA specification defines a set of clocks for telecom and non-telecom applications. The VadaTech UTC055 has the most sophisticated clocking distribution in the market to meet the most stringent requirements such as wireless infrastructure, high speed A/D, etc. The UTC055 supports the following GPS and general-purpose clocking features:

- MTCA.4-compliant low-jitter/low-skew backplane crossbar clock routing matrix for CLK1/CLK2/CLK3 for all AMCs
- Clock disciplining with arbitrary clock frequency output and holdover (Stratum-3 option) including 1PPS regeneration and holdover
- Flexible integration and synchronization between GPS, IEEE1588/SyncE, and NTP clocking enabling Grand Master clock functionality
- 'Any Frequency' high-quality clock generation/jitter cleaning for up to two user clocks
- Supports hitless automatic clock failover for improved reliability
- Optional built-in GPS receiver enables direct time/clock synchronization to the GPS satellite constellation

The UTC055 supports flexible front panel clock port ordering options:

- Two DC-coupled LVCMOS Inputs/Outputs, or two AC-coupled Sine-wave Inputs, or one of each
- Built-in GPS receiver for time/location/clock synchronization plus a DC-coupled LVCMOS Input/Output

GPS Receiver Enabled Features

The UTC055 can be ordered with a GPS Receiver option. The receiver disciplines an onboard high-quality DPLL which is phase/frequency aligned to the atomic clocks in the GPS satellite constellation. The onboard clock synthesis/jitter cleaning capability can be utilized to convert this frequency into any frequency desired while still remaining locked to the GPS atomic clocks.

When the GPS Receiver option is purchased the UTC055 has the capability to re-transmit the incoming GPS data via Ethernet to other nodes in the network in the Trimble TSIP binary protocol format. This GPS data is also sent out the front panel GPS RS-232 serial port in the standard NMEA format for use by external equipment. When the GPS Receiver option is purchased along with the PCIe Fat Pipes fabric, the MCH also provides a precision PCIe Timestamping Engine capability to a PrAMC PCIe Root Complex on the backplane. This engine appears as a PCIe device to the AMC card and a device driver is available which will allow the AMC card to read all GPS status including position, velocity, status, etc., in addition to precision timestamps, time trigger, and time event interrupt functionalities.

IEEE1588 PTP AND NTP Grand Master Clock

The UTC055 can provide Ethernet time services to the chassis networks on both the GbE and 40GbE fabric ports. It can be subordinate to an external PTP or NTP master server or when the GPS receiver option is purchased can act as a Grand Master clock utilizing the precision timing information provided via the GPS receiver and onboard disciplined oscillator.

Synchronous Ethernet

The UTC055 provides a Synchronous Ethernet (SyncE) on the GbE and 40GbE fabric ports. With this feature, ports on the 1G and/or 40G Ethernet switches can be designated as master or slave ports and the Ethernet fabrics within the chassis can be synchronized from end-to-end with external equipment. This feature utilizes advanced telecom-grade network synchronization PLLs to provide exceptional SyncE performance.

JTAG Master/JTAG via Ethernet Virtual Probe

The UTC055 provide JTAG Master Capability to send out configuration data streams via the chassis JTAG Switch Module (JSM) to configure arbitrary JTAG Slave devices on AMC cards. Virtual Probe services are also available to provide JTAG via Ethernet for Xilinx FPGAs. This allows for standard development tools such as Xilinx iMPACT/ChipScope to treat the MCH/JSM combination as if it was a standard JTAG probe. This approach frees the developer from having to attach JTAG probes directly to the AMC or JSM which can be difficult when systems are already fully assembled. It also allows for remote debugging across long distances when required without the need to install additional JTAG equipment on-site.

Specifications

Architecture		
Physical	Dimensions	Single module, full-size
		Width: 2.89" (73.5 mm)
		Depth 7.11" (180.6 mm)
Туре	Controller	MicroTCA Carrier Hub
Standards		
MTCA	Туре	MTCA.0 default (optional MTCA.1 or MTCA.4)
AMC	Туре	AMC.0
Module Management	IPMI	IPMI v2.0
		HPM v1.0
ATCA	Туре	PICMG 3.0 Revision 2.0
Configuration		
Power	UTC055	Option load dependent (as the MCMC and Shelf only < 4W) with 40GbE fabric ~70W
Environmental	Temperature	See Ordering Options
		Storage Temperature: –40° to +85°C
	Vibration	Operating 9.8 m/s ² (1 G), 5 to 500 Hz on each axis
	Shock	30Gs each axis
	Relative Humidity	5 to 95% non-condensing
Front Panel	Interface Connectors	RS-232 console port (RJ-45) for serial console and option for GPS NMEA serial data in/out
		Out-of-band LAN 10/100 from MCMC/Shelf Manager (RJ-45)
		Two in-band 100/1000/10G from Base Switch Fabric (RJ-45)
		Two CLK IN/OUT (SMB); CLK IN becomes GPS ANT IN with GPS receiver option
		Optional OcuLink for PCle Gen 3, QSFP+ for SRIO Gen 2 and CBS, QSFP28 for 100GbE
	LEDs	IPMI management control
		LNK/ACT, OOB PCIe error, ACTIVE MCMC, GPS receiver status, Clock: Ref Good,
		Freq Lock, Phase Lock
	Mechanical	Hot-swap ejector handle with +/-15KV ESD protection (for MTCA.0 and MTCA.1)
Other		
MTBF	MIL Hand book 217-F@ TBD hrs	
Certifications	Designed to meet FCC, CE and UL certifications, where applicable	
Standards	VadaTech is certified to both the ISO9001:2015 and AS9100D standards	
Warranty	Two (2) years, see VadaTech Terms and Conditions	

INTEGRATION SERVICES AND APPLICATION-READY PLATFORMS

VadaTech has a full ecosystem of OpenVPX, ATCA and MTCA products including chassis platforms, shelf managers, AMC modules, Switch and Payload Boards, Rear Transition Modules (RTMs), Power Modules, and more. The company also offers integration services as well as preconfigured Application-Ready Platforms. Please contact VadaTech Sales for more information.

Ordering Options

UTC055 - AB0-DEF-GHJ

A = Fabric Switch (Fat Pipes)	D = Front Panel Clocking *4	G = JTAG Virtual Probe
0 = None (Base channel switch only) *1 1 = PCle Gen 3 w/dual OcuLink x4 2 = SRIO Gen 2 w/QSFP+ Uplink *2 3 = 40GbE w/ dual SFP28 4 = 10GbE w/ dual SFP+ 5 = 40GbE w/QSFP28 Uplink(4x10G/40G/100G) 6 = Cross Bar Switch w/QSFP+ Uplink 7 = 40GbE w/dual 10G SFP+ style (these transceivers are not removable and they are recessed)	0 = None (Backplane clocking only) 1 = Dual LVCMOS Clock In/Out 2 = Sine Wave In + LVCMOS In/Out 3 = Built-in GPS receiver + LVCMOS In/Out 4 = Dual Sine Wave In 5 = GPS receiver + Sine Wave In 6 = Sine Wave In (up to 17dBm) +TTL/LVCMOS In	0 = No JTAG Virtual Probe 1 = JTAG Virtual Probe Included
B = Transceivers for the Fabric Switch *3	E = Fabric B Ports Configuration *5	H = MicroTCA Form Factor
0 = No TXCVR 1 = QSFP+ module 40G (SR) 2 = QSFP+ module 40G (LR) 3 = QSFP28 Module (100G SR) 4 = QSFP28 Module (100G LR) 5 = SFP+ Module (SR) 6 = SFP+ Module (LR) 7 = SFP+ (1Gb LC/SX) 8 = SFP+ (1Gb LX/LX) 9 = SFP+ (1Gb 1000Base-T)	 0 = Fixed 100 MHz HCSL fabric clock for PCIe routed to backplane CLK3/FCLKA channels 1 = General-purpose M-LVDS clock matrix routed to backplane CLK3/FCLKA channels 	0 = MTCA.0 (Base specification, Air-cooled) 1 = MTCA.1 (Rugged, Air-cooled) 2 = MTCA.2 (Hardened, Air/conduction-cooled) *7 3 = Reserved
	F = Clock Holdover Stability	J = Temperature Range and Coating
	0 = Reserved 1 = Reserved 2 = Stratum-3 (OCXO)	0 = Commercial (-5° to +55°C), No coating 1 = Commercial (-5° to +55°C), Humiseal 1A33 Polyurethane 2 = Commercial (-5° to +55°C), Humiseal 1B31 Acrylic 3 = Industrial (-20° to +70°C), No coating 4 = Industrial (-20° to +70°C), Humiseal 1A33 Polyurethane 5 = Industrial (-20° to +70°C), Humiseal 1B31 Acrylic 6 = Extended, Humiseal 1A33 Polyurethane (-40 to +85°C) *6 7 = Extended, 1B31 Acrylic (-40 to +85°C) *6

Notes:

- *1 A base channel GbE with 10GbE uplink switch is always included regardless of the fabric switch (fat pipes) option.
- *2 When the SRIO expansion port is activated by software configuration the AMC 12 slot will not have SRIO due to port multiplexing.
- *3 When 'No TXCVRs' is selected any available SFP+/QSFP+ cages are shipped empty and will be the customer's responsibility to procure separately. QSFP+ selection for Option "B" are limited by the selection of fabric switch front panel I/O type in Option "A". The Ethernet switch can bifurcate the 40G/100G into a 4x10G. For the SFP+ ports dual transceivers are installed.
- *4 Backplane M-LVDS clock routing and related PLL clocking features are provided regardless of the front panel clock option. When GPS (D=3) is selected, additional GPS related features become available such as precision GPS time-stamping via PCIe. GPS data transmission via Ethernet, and GPS serial NMEA data 'Y' cable is provided.
- *5 The Fabric B Ports configuration should be matched to the Ordering Options for CLK3 routing/terminations on the chassis backplane. E=0 is recommended for PCle fabric applications, otherwise E=1 is recommended for maximum clocking flexibility. These options correspond with the MCH backplane connector pin-out variations described in the MTCA standard.
- *6 Conduction cooled; temperature is at edge of module. Consult Sales for availability.
- *7 Available configurations may be limited Consult Sales for availability.

Related Products

AMC720



- Intel® Xeon™ E3 processor
- Up to 16 GB of DDR3 w/ ECC and 32 GB Flash
- PCle Gen2

UTC010



- Dual -36V DC to -75V DC input, 792W (available in 396W)
- Hot-swappable with support for power module redundancy
- Dual IPMI bus

VT884



- Twelve mid-size single module AMC slots (option to have double modules)
- Dual MicroTCA Carrier Hubs
- PinoutPlus™ support, 2nd tongue on all AMC slots

Contact

VadaTech Corporate Office

198 N. Gibson Road, Henderson, NV 89014 Phone: +1 702 896-3337 | Fax: +1 702 896-0332

Asia Pacific Sales Office

7 Floor, No. 2, Wenhu Street, Neihu District, Taipei 114, Taiwan Phone: +886-2-2627-7655 | Fax: +886-2-2627-7792

VadaTech European Sales Office

Ocean Village Innovation Centre, Ocean Way, Ocean Village, Southampton, SO14 3JZ

Phone: +44 2380 381982 | Fax: +44 2380 381983

info@vadatech.com | www.vadatech.com

Choose VadaTech

We are technology leaders

- · First-to-market silicon
- · Constant innovation
- · Open systems expertise

We commit to our customers

- · Partnerships power innovation
- · Collaborative approach
- Mutual success

We deliver complexity

- · Complete signal chain
- · System management
- · Configurable solutions

We manufacture in-house

- · Agile production
- · Accelerated deployment
- AS9100 accredited





Trademarks and Disclaimer

The VadaTech logo is a registered trademark of VadaTech, Inc. Other registered trademarks are the property of their respective owners.

AdvancedTCA™ and the AdvancedMC™ logo are trademarks of the PCI Industrial Computers Manufacturers Group. All rights reserved.

Specification subject to change without notice.